



Acquisition of Waste Recycling Group

Creating a European Leader in Waste Management

Legal Disclaimer



This presentation may contain "forward-looking statements" with respect to certain of FCC's plans and its current goals and expectations relating to its future financial condition, performance and results. By their nature, all forward-looking statements involve risk and uncertainty because they relate to future events and circumstances which are beyond FCC's control including among other things, Spanish and UK domestic and global economic business conditions, market related risks such as fluctuations in interest rates and exchange rates, the policies and actions of regulatory authorities, the impact of competition, inflation, deflation, the timing impact and other uncertainties of future acquisitions or combinations within relevant industries, as well as the impact of tax and other legislation and regulations in the jurisdictions in which FCC and its affiliates operate. As a result, FCC's actual future financial condition, performance and results may differ materially from the plans, goals and expectations set forth in FCC's forward-looking statements. FCC undertakes no obligation to update the forwardlooking statements contained in this presentation or any other forward-looking statements we may make. Forward-looking statements made in this presentation relate only to events as of the date on which such statements are made.



Table of Contents



- 1. Transaction Description
- 2. The Waste Recycling Group Limited
- 3. Strategic Rationale
- 4. Impact on FCC





Section 1 - Transaction Description



1. Transaction Description

- 2. The Waste Recycling Group Limited
- 3. Strategic Rationale
- 4. Impact on FCC





Transaction Highlights



- Acquisition of 100% of Waste Recycling Group Limited ("WRG") from Terra Firma
- Terra Firma to retain Waste to Energy (energy from landfill gas)
 - SLA agreement between WRG and Waste to Energy
- Enterprise value: £1,400 mn (€2,030 mn)
- 100% debt financed
- Closing expected in 4Q 2006
 - Subject to anti trust approval
 - No issues expected





Section 2 - The Waste Recycling Group



1. Transaction Description

2. The Waste Recycling Group Limited

3. Strategic Rationale

4. Impact on FCC





One of Europe's Largest Markets



- 50 mn tons market, growing at GDP rates
- Landfill is currently the predominant disposal solution in the UK
- Implementation of the Waste European Union Direction is transforming the market
 - Imposes strict restrictions to new landfills (viewed as last resource)
 - Favours alternative solutions (recycling, incineration, etc) imposing specific targets to municipalities
 - Municipalities are relying on PFIs/PPs to comply with existing regulation

Landfills become a key strategic resource in the waste management value chain:

- Scarcity value

- Competitive advantage for PFIs/PPPs





Leading Waste Disposal Company in the UK



Activities

Landfills

Transfer stations

Incineration

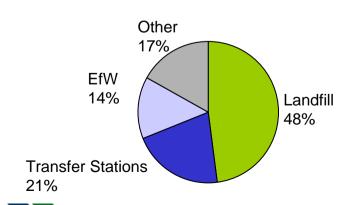
Other

- 58 landfill sites
- 185 MM m³ of consented void (38% of UK landfill void)
- Over 50 MM m³ of unconsented void

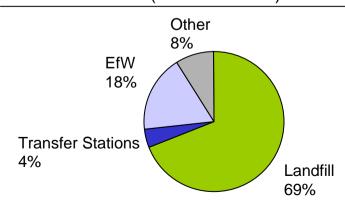
- 28 transfer stations
- Hull and East Riding: 240,000 tn / p.a. -under renegotiation
- Eastcroft: 140,000 tn / p.a.
- Allington: 500,000 tn / p.a.
 completed in Oct '06
- Norfolk 150,000 tn / p.a. preferred bidder

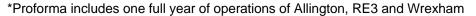
- 14 composting sites
 - 150,000 tn, p.a.
- Recycling plants
- Industrial waste treatment plants
- 70 civic amenity sites

Proforma* Revenues 2006E (GBP 570 MM)



Proforma EBITDA 2006E (GBP* 147 MM)





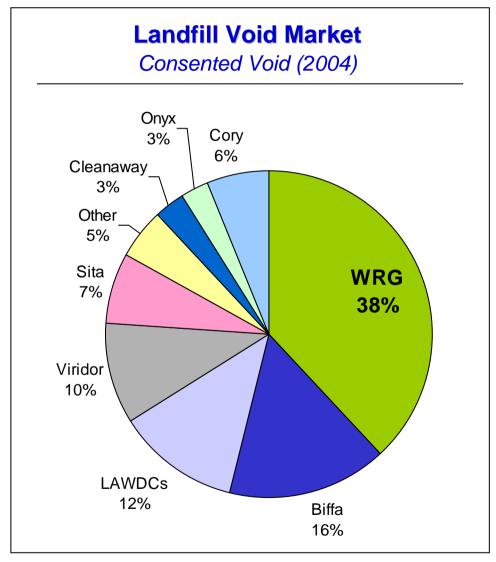


Largest Landfill Operator in the UK



- 185 mn m³ of consented void and over 50 MM m³ of unconsented void
- Long average weighted site life: c. 18 years
 - Over 35% of landfills with life over 20 years
 - Estimated weighted life of competitors: 7 years
 - Proportional market share to increase over time

Strongly positioned to benefit from greater landfill void scarcity



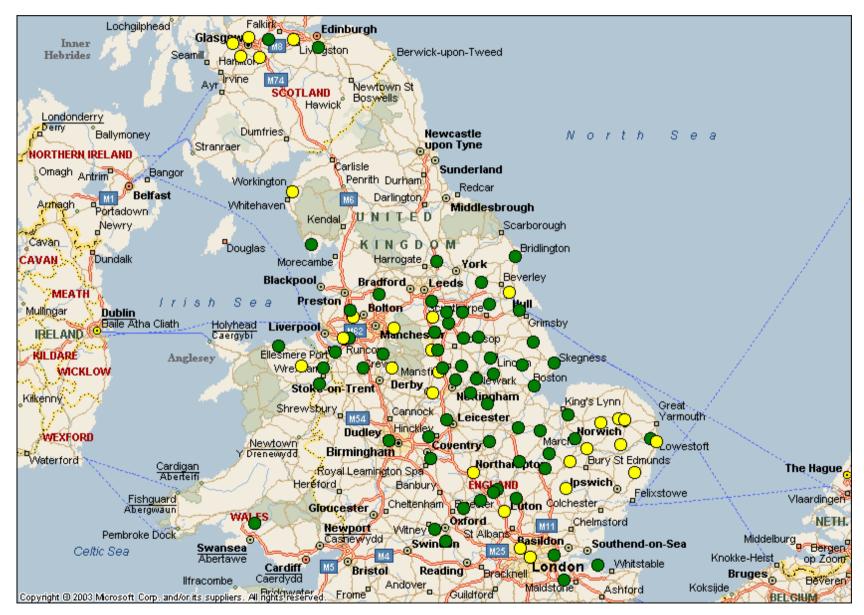
Source: OC&C





Second-to-None Diversified Geographic Footprint











Transfer Stations

Unique Competitive Advantage for Securing PFIs / PPP



Proven track record securing PFIs / PPP

Portfolio PFI / PPP Projects Contract						
PFI / PPP	Status	Timescale	Tonage (KT/yr)	Туре	Length (years)	Capex (€ GBP)
Allington	Closed	Operational 2006	500	Incineration	25	140
RE3	Preferred Bidder	July 2007	220	Integrated	25	30
Norfolk	Preferred Bidder	October 2006	150	Incineration	25	70
Wrexham	Preferred Bidder	December 2006	100	Integrated	25	40
Cumbria	BAFO	2007	380	Integrated	25	120
Wakefield	BAFO	2007	200	Integrated	25	100

- High level of success, since this area became a strategic priority (2 years ago)
 - 3 PFIs under preferred bidder status, 2 BAFO out of a total of 9 tenderings in the market
 - Significant number of projects in the pipeline

Strategic platform for growth





Achieving a Leading Position in Incineration in the UK



- Treatment capacity: over 1 mn tonnes per year
- Energy from waste: 87 MW
- 18% market share* in the UK
- Natural alternative to landfills

Incineration Asset Portfolio								
	Status	Date Operation	Capacity KT/Year	Capacity MW				
Hull and East Riding	Operating	1999	140	12				
Eastcroft	Operating	Operating	500	43				
Allington	Testing	4Q 2006	150	12				
Norfolk	Preferred Bidder	2009	240	20				

Demonstrated expertise and resources to deliver and manage major incineration infrastructure projects



waste veling

Section 3 - Strategic Rationale



- 1. Transaction Description
- 2. The Waste Recycling Group Limited

3. Strategic Rationale

4. Impact on FCC





Why Waste Recycling Group?



Services

FCC strategic activity

+

UK

- International
- Well known market: present for over 15 years

+

Market Leader in Strategic Segment

- 38% market share
- c. 18 years average landfill site life
- Scarcity value





Why Waste Recycling Group?





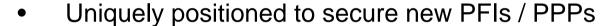
Significant Presence in Incineration



- Largest fluidized bed incinerator in Europe (Allington)
- Natural alternative to landfills



Strong Growth Potential



- Long term concessions (25 years)
- Fully complementary with FOCSA Services UK: collection and cleansing



Management Team Continuity

- Secures an orderly transition
- Proven track record in the sector
- Experienced

Highly Attractive Investment Consistent with FCC Strategic Plan





Section 4 - Impact on FCC



- 1. Transaction Description
- 2. The Waste Recycling Group Limited
- 3. Strategic Rationale

4. Impact on FCC

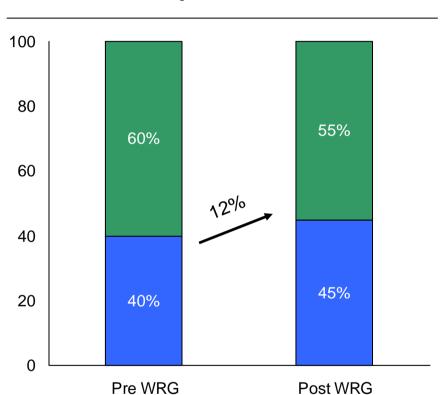




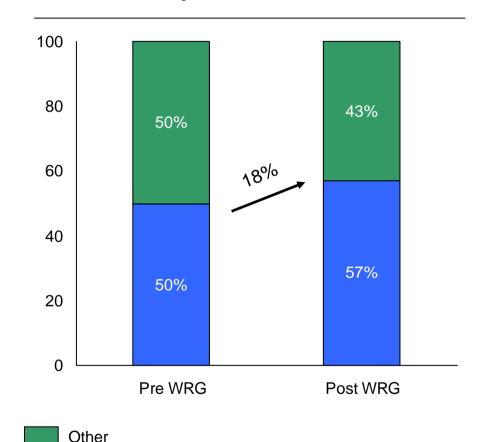
The weight of Services increases substantially







2006E proforma EBITDA



•2006E proforma Revenues: +12%•2006E proforma EBITDA: +18%



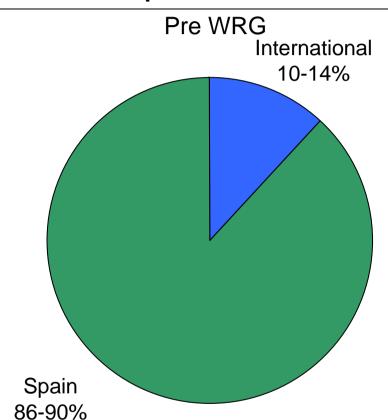


Services

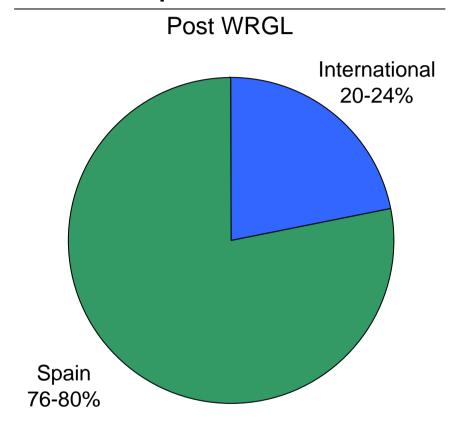
Doubling International Revenue Contribution



2006E proforma revenues



2006E proforma revenues



International Division to account for 20-24% of 2006E proforma revenues

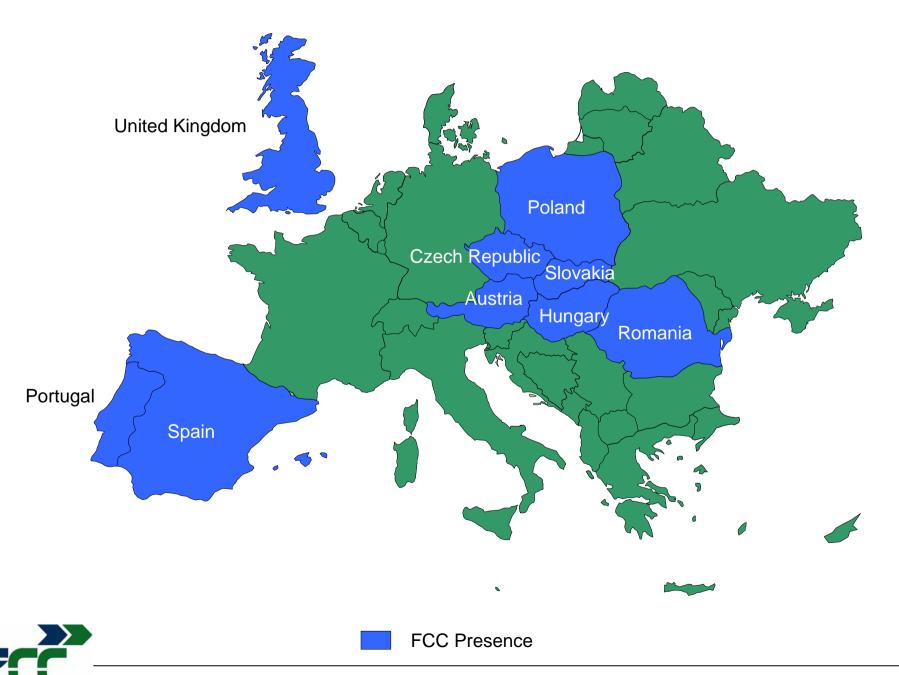


^{*} Assumes proforma revenues and EBITDA for WRGL (including one year of operations for Allington, RE3, Wrexham)



Pan European Footprint







Value Enhancing Transaction



Valuation

- Enterprise value: £1.400 mn (€2.030 mn)
- EBITDA 06E proforma*: £147 mn (€213 mn)
- EV/EBITDA: 9.5x

Impact on EPS

- Slightly EPS dilutive in 2007 and 2008
 - High depreciation due to asset revaluation
 - RE3, Wrexham and Norfolk to start operations in 2008-09
- Accretive from 2009 onwards

Impact on Capital Structure

- Transaction to be financed with 100% debt
- Sufficient debt capacity at FCC



